INTELLIGENT POMER®

Mobile Communications



Mobile Communications Product Guide

Part Number	Description	Package(s) Available (Lead-free)	Page No.		
LED Backlight Controller ICs for Small-Size LCD Panels					
0 Z 521	Boost Converter Controller	8 E-SOP, SOP	6		
0 Z 535	Compact LED Driver	6 DFN	7		
0 Z 536	High Precision LED Driver	16 QFN	8		
0Z9956B	Six String LED Controller	20 QFN	9		
0Z9956E	Six String LED Driver Controller	20 QFN	10		
0Z9960	High Power LED Controller	12 QFN, 16 SSOP	11		
0Z9979	Six String LED Controller with Phase-Shift Dimming Internal MOSFET	20 QFN	12		
0Z9993	Low Cost White LED Controller	6 SOT-23	13		
LED Backlight Controller ICs for AUTOMOTIVE/CAR TV/GPS/PND Applications					
0 Z 523	Step Down DC/DC Converter	8 SOP	14		
0 Z 524	Step Down 3A DC/DC Converter	8 E-SOP	15		
0Z526	White LED Controller	12 DFN	16		
0 Z 527	Automotive GPS LED Controller	24 E-TSSOP, QFN	17		
0Z528	LCD Bias Supply Controller	28 E-TSSOP, QFN, SOP	18		
0Z9960	High Power LED Controller	12 DFN, 16 SSOP	11		
0Z9961	Six String LED Controller	20 E-TSSOP, SSOP	19		
0 Z 9965	LED Controller + 2 – DC/DC	28 E-TSSOP	20		
0Z9990	Four String High Power Buck/Boost LED Driver	24 E-TSSOP	21		
0Z9993	Low Cost White LED Controller	6 SOT-23	13		
0Z9998A	Eight String High Power LED Controller	24 E-TSSOP, QFN, SOP	22		

Mobile Communications Product Guide

		D			
Part		Package(s) Available	Page		
Number	Description	(Lead-free)	No.		
Power Management ICs					
0 Z 522	Charger + DC/DC PMU	20 SSOP	23		
0Z8071	USB Protection IC and Battery Charger	20 QFN	24		
0 Z 8555	Battery Charger/Boost Controller	28 QFN	25		
0Z8556	Battery Charger/Boost Controller	28 QFN	26		
OZ8618	Battery Charge Controller with Power Selector	24 QFN	27		
0Z8660	Single Battery Charger Controller	40 VQFN	28		
OZ8681	SMBus Level 2 Battery Charger	16 QFN	29		
0Z8682	SMBus Level 2 Battery Charger with Hybrid Power Boost	16 QFN	30		
0Z8690	SMBus Level 2 Battery Charger with Hybrid Power Boost	40 VQFN	31		
0Z8806	Battery Monitor + High Accuracy Coulomb Counter	10 DFN	32		
DC/DC Converter Controllers					
0Z8002	Dual Channel MOSFET Driver	16 QFN	33		
0Z8013	3A Synchronous DC/DC Regulator	16 QFN	34		
0Z8033	3A Low Dropout Linear Regulator	8 E-SOP	35		
0Z8111	Ultra High Efficiency DC/DC	16 QFN	36		
0Z8116/ 0Z8138	Single Ultra High Efficiency DC/DC / Dual Ultra High Efficiency DC/DC	16 QFN/ 24 QFN	37		
0Z812	DDR/DDR2/DDR3 Integrated Power Supply	24 QFN	38		
0Z8125	2 Phase CPU DC/DC Compliant with Intel VR12.5	28 QFN	39		
OZ8127	2 Phase CPU DC/DC Compliant with Intel VR12.6+	28 QFN	40		

Mobile Communications Product Guide

Part Number	Description	Package(s) Available (Lead-free)	Page No.		
DC/DC Converter Controllers (cont.)					
OZ8150	Single Ultra High Efficiency DC/DC with 5V Regulator and Switch-Over	16 QFN	41		
OZ8153	Dual Ultra High Efficiency DC/DC with 5V Regulator and Switch-Over	24 QFN	42		
OZ8155	Dual Ultra High Efficiency DC/DC with 5V Regulator and Switch-Over	28 QFN	43		
0Z8290	Precision DC/DC for Intel® CPU	32 QFN	44		
0Z8291	Precision DC/DC, IMVP6+ Compliant	32 QFN	45		
0Z8292	Precision DC/DC, IMVP6+ and 6.5 Compliant	40 QFN	46		
0Z8293	2 + 1 Phase CPU DC/DC Compliant with Intel IMVP7	40 QFN	47		
OZ8296	1 + 1 Phase CPU DC/DC Compliant with Intel IMVP7	32 QFN	48		
0Z8321	2 + 1 Phase CPU DC/DC Compliant with AMD SVI2	40 QFN	49		
0Z83215	2 + 1 Phase GPU DC/DC Compliant with AMD SVI2	40 QFN	50		
0Z8322	2 + 2 Phase CPU DC/DC Compliant with AMD SVI2	40 QFN	51		
0Z8380A	Dual Phase Ultra High Efficiency DC/DC for AMD SVI Mobile Processors	32 QFN	52		
0Z8384	Dual Phase Ultra High Efficiency DC/DC for AMD SVI Mobile Processors	24 and 28 QFN	53		
0Z8390E	Single Phase Ultra High Efficiency DC/DC for AMD SVI Mobile Processors	20 and 24 QFN	54		

Mobile Communications

Mission Statement

Be the industry leader in Mobile Communications solutions for efficient, highly integrated, power management ICs.

PRODUCTS

O₂Micro's *Intelligent Power for Mobile Communications* solutions empower **Lighting, Power Management and DC/DC Converter**

Controller IC products.

Lighting ICs, part of the *Intelligent* **Lighting** family of LED controllers, include highly efficient backlight solutions for mobile communications applications.

Power Management ICs include highly integrated, mixed signal *Battery Chargers*,

Chargers with Hybrid Power Boost technology and Battery Monitors designed to charge notebook batteries with unmatched efficiency and reliability and provide safe battery management.

DC/DC Converter Controller ICs are driven by Constant-Ripple-Current® technology, and are specially developed to design high efficiency power supplies.

Boost Converter Controller

FEATURES

- Supports wide-range operating voltage
- Integrated with a 50V, 4A power MOSFET
- Supports an optional spread-spectrum switching frequency
- · In applications:
 - Supports either constant-voltage or constant-current output
 - Protection includes: output over-voltage, power MOSFET over-current, over-temperature, and open rectifier diode
 - Low standby current

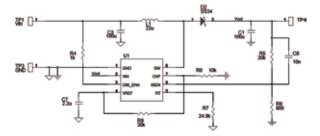
GENERAL DESCRIPTION

OZ521 is a boost converter controller suitable for LED lighting or general purpose DC/DC converter applications. It is designed as a current-mode controller for boost converter applications.

OZ521 integrates a 50V/4A MOSFET as the switch and compensation components for the boost converter to optimize the cost/performance of applications.

APPLICATIONS

- LED Lighting
- DC/DC Converter



OZ535Compact LED Driver

FEATURES

- Operates with single cell Li-lon battery as power supply
- 2.5V ~ 5.5V VCC operation voltage range
- Integrated 40Vds, 0.3Ω power MOSFET
- · Drives up to 10 LEDs in series
- Self-adaptive operating frequency, optimizing efficiency
- Integrated PWM to analog dimming converter
- Supports up to 100:1 analog dimming ratio
- Protection includes: output over-voltage and over-current, LED short circuit to ground, and IC over-temperature
- Output capacitor discharge function in shutdown mode
- Low standby current

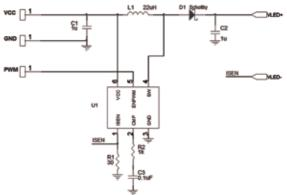
GENERAL DESCRIPTION

OZ535 is a high efficiency boost DC/DC converter with an integrated power MOSFET. It can drive 1 LED string with up to 10 LEDs connected in series.

OZ535 provides the user with a compact solution that requires minimum components for the boost regulator. It is suitable for portable device applications using a single cell Li-lon battery.

APPLICATIONS

- LED Lighting
- Tablet
- Cell Phone



OZ536Compact LED Driver

FEATURES

- Supports single cell Li-lon battery operation
- Integrated 45V, 0.1Ω power MOSFET
- Drives any number of strings of LEDs up to 6 strings maximum
- Up to 30mA current per string
- Built-in PWM to analog dimming integrator
- Up to 100:1 true analog dimming ratio
- +/-0.5% typical LED current matching
- · No noise or interference to touch panel
- Protection includes: LED short circuit to ground, over-voltage, open rectifier diode, MOSFET over-current, and over-temperature
- · Low standby current

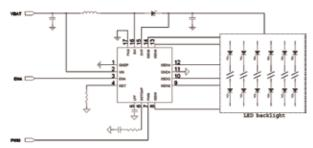
GENERAL DESCRIPTION

OZ536 is a highly integrated and efficient LED driver controller designed for the LCD backlight in portable applications.

OZ536 provides an integrated circuit to balance the current flow for each LED string, as well as an integrated power MOSFET for the boost converter. The on resistance of the power MOSFET provides excellent power efficiency for battery-powered portable applications.

APPLICATIONS

- LED Lighting
- Tablet
- Cell Phone



OZ9956BSix String LED Controller

FEATURES

- High frequency DC/DC power converter for LEDs
- Drives up to 6 strings in parallel
- · Integrated LED current balance control circuit, and power MOSFET
- Wide input voltage range
- Up to 2.0MHz switching frequency
- External PWM dimming
- Over-voltage and over-current protection
- Soft start function

GENERAL DESCRIPTION

OZ9956B is a high efficiency, DC/DC controller that drives up to six (6) strings of LEDs in parallel configuration, with multiple LEDs in each string connected in series. It is targeted for notebook/netbook applications.

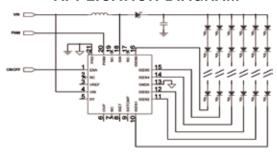
It provides six (6) LED current sense inputs in an "OR" configuration for improved backlight reliability. This allows the backlight to remain functional in the event that any string(s) is damaged during normal operation.

OZ9956B can receive either an analog signal or an external Pulse Width Modulation (PWM) signal for the dimming control function.

This IC provides an integrated circuit to balance the current flow through each LED string, as well as, the integrated power MOSFET.

APPLICATIONS

Notebook/Netbook Computer



OZ9956ESix String LED Driver Controller

FEATURES

- Highly integrated LED driver controller
- 2.5V 33V input voltage range
- Drives up to 6 strings of LEDs in parallel
- Up to 30mA current per string
- · Built-in LED current balance control circuit
- Integrated power MOSFET
- Built-in 20kHz PWM dimming control eliminates audible noise
- Supports external PWM dimming control
- 100:1 dimming ratio at 20kHz PWM frequency
- Protection: over-voltage, over-current, thermal, and open rectifier diode

GENERAL DESCRIPTION

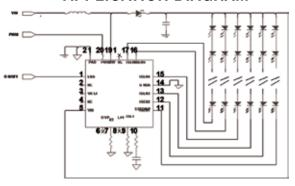
The OZ9956E is a highly efficient, integrated LED driver controller designed for middle power LCD backlight applications. Featuring a very wide operational input voltage range, it works as a universal solution for applications powered by one or multiple Li-lon battery cells or those directly powered by an adapter.

It provides six (6) LED current sense inputs in an "OR" configuration for improved backlight reliability. This allows the backlight to remain functional in the event that any string(s) is damaged during normal operation.

OZ9956E accepts external Pulse Width Modulation (PWM) dimming signals to perform either directly controlled external or fixed 20kHz internal dimming function.

APPLICATIONS

 Notebook/Netbook Computer



OZ9960High Power LED Controller

FEATURES

- High frequency DC/DC boost converter controller
- Integrated power MOSFET
- Supports low input voltage
- Up to 200mA LED current
- External PWM dimming
- Open LED protection
- MOSFET over-current protection
- Soft start function

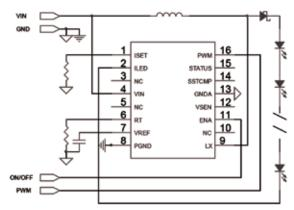
GENERAL DESCRIPTION

OZ9960 is a high efficiency DC/DC boost converter controller that drives a string of LEDs connected in a serial configuration. It is ideal for small and mid-size LCD backlight applications.

OZ9960 supports a wide input range and constant, user-defined operating frequency for a single string LED application. It receives an external Pulse Width Modulation (PWM) signal for dimming control.

APPLICATIONS

- Notebook/Netbook Computer
- GPS
- PND



Six String LED Controller with Phase-Shift Dimming Internal MOSFET

FEATURES

- · High efficiency DC/DC boost converter controller
- · Integrated power MOSFET, and LED current balance control circuit
- · Drives up to 6 strings in parallel
- · Supports external, internal PWM and analog dimming
- · Enhanced dimming resolution
- Supports 6 equal-delay PWM dimming signals
- · PWM dimming frequency synchronized with external signal
- Protection includes: MOSFET over-current, over-voltage, LED short circuit detection, output short circuit/open diode, and thermal
- · Soft start function

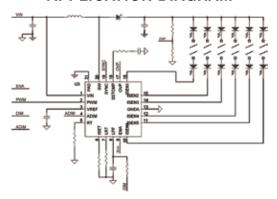
GENERAL DESCRIPTION

OZ9979 is a high efficiency, DC/DC controller that drives up to six strings of LEDs connected in parallel configuration; with multiple LEDs in each string connected in series. It is targeted for notebook backlight applications.

The IC provides six (6) LED current sense inputs in an "OR" configuration for improved backlight reliability. This allows the backlight to remain functional in the event that any string(s) is damaged during normal operation.

APPLICATIONS

Notebook Computer



OZ9993 Low Cost White LED Controller

FEATURES

- · High frequency DC/DC boost converter controller
- Supports a single cell Li-lon battery
- Fixed 975kHz switching frequency
- Integrated power MOSFET with over-current protection
- Output over-voltage protection
- · Open diode or output short circuit protection
- Thermal protection

GENERAL DESCRIPTION

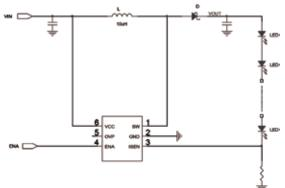
OZ9993 is a high efficiency, DC/DC controller with an integrated power MOSFET that drives one string of LEDs. It provides the user with a low cost solution that requires minimum components for the boost regulator and is suitable for applications requiring a single cell Li-lon battery.

A soft start feature is provided to minimize in-rush current during start-up.

APPLICATIONS

Netbook Computer

- PND
- Camcorder



OZ523 Step Down DC/DC Converter

FEATURES

- Supports constant voltage or constant current applications
- 1.5A continuous output current
- 0.25Ω internal Power MOSFET
- Stable control loop
- \cdot V_{OLIT} from 0.8V to 0.9*V_{IN}
- · Soft start function
- Fixed switching frequency
- · Low current shutdown mode
- Over-current and thermal protection

GENERAL DESCRIPTION

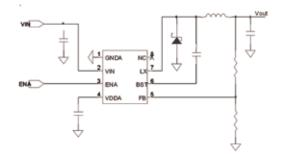
The OZ523 is a fast response PWM controller using minimum external components to achieve control loop stability in DC/DC and LED driver applications. It supports both constant voltage and constant current applications. OZ523 can operate in constant current mode to drive high power LED applications.

OZ523 is a non-synchronous step down DC/DC converter with a 0.25Ω integrated MOSFET. It supports a 1.5A continuous load current with up to 3.2A peak current. The output voltage can be user-defined from 0.8V up to 0.9^*V_{IN} using a feedback resistor divider.

APPLICATIONS

General Purpose DC/DC Converter

High Power LED Driver



OZ524 Step Down 3A DC/DC Converter

FEATURES

- Supports constant voltage or constant current applications
- 3.0A continuous output current
- 0.12Ω internal Power MOSFET
- Stable control loop
- \bullet V_{OUT} from 0.8V to 0.9*V_{IN}
- · Soft start function
- · Fixed switching frequency
- · Low current shutdown mode
- Over-current and thermal protection

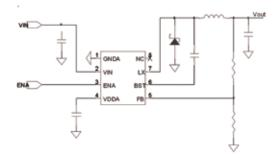
GENERAL DESCRIPTION

The OZ524 is a fast response PWM controller using minimum external components to achieve control loop stability in DC/DC and LED driver applications. It supports both constant voltage and constant current applications. OZ524 can operate in constant current mode to drive high power LED applications.

OZ524 is a non-synchronous step down DC/DC converter with a 0.12Ω integrated MOSFET. It supports a 3.0A continuous load current with up to 4.7A peak current. The output voltage can be user-defined from 0.8V up to 0.9^*V_{IN} using a feedback resistor divider.

APPLICATIONS

- General Purpose DC/DC Converter
- High Power LED Driver



OZ526 White LED Controller

FEATURES

- High frequency DC/DC power converter for LEDs
- Integrated power MOSFET
- Integrated LED current balance control circuit
- User-defined operation frequency
- Drives 1 or 2 strings
- External PWM and Analog dimming control
- · Converter output over-voltage protection
- Internal power MOSFET over-current protection
- · Over-current protection for each string
- · Output short circuit detection
- · Open diode and thermal protection

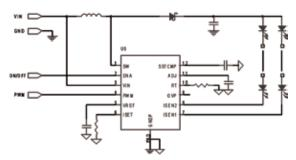
GENERAL DESCRIPTION

The OZ526 is a high efficiency DC/DC controller with an integrated power MOSFET that drives one string or two LED strings in parallel configuration, with multiple LEDs connected in series. It is targeted for netbook and PND (Personal Navigation Device) backlight applications.

OZ526 provides two LED current sense inputs in an "OR" configuration for improved backlight reliability. This allows the backlight to remain functioning in the event that any string(s) is damaged during normal operation. The controller receives an external Pulse Width Modulation (PWM) signal for the dimming control function.

APPLICATIONS

- GPS
- PND



OZ527 Automotive GPS LED Controller

FEATURES

- High power DC/DC power converter
- Integrated Power N-Channel MOSFET
- · Integrated LED current balance control circuit
- Drives up to 6 strings in parallel
- User-defined string selection
- Time-shift PWM phase dimming control for low audible noise
- Operation frequency synchronization
- · LED open string protection
- Output short circuit or open diode protection
- LED short circuit protection
- MOSFET over-current protection
- · Shutdown under abnormal condition protection
- Thermal protection
- · LED fault status output

GENERAL DESCRIPTION

The OZ527 is a high efficiency DC/DC controller that drives up to six strings connected in parallel configuration with multiple LEDs in each string connected in series.

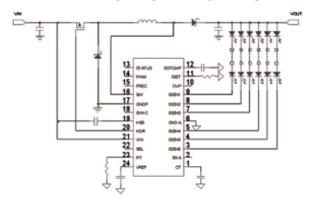
OZ527 provides 6 LED current sense inputs in an "OR" configuration to improve backlight reliability. This allows the backlight to remain functioning in the event that a string(s) is damaged during normal operation.

OZ527 supports external Pulse Width Modulation (PWM) dimming control.

APPLICATIONS

APPLICATION DIAGRAMS

GPS



OZ528LCD Bias Supply Controller

FEATURES

- High power DC/DC power converter
- Operation frequency synchronization
- Optional spread spectrum operation frequency
- Thermal, over-current, and over load protection
- Abnormal pulled-up output protection
- · LED fault status output

Buck Converter

- Integrated power MOSFET
- · Current mode control
- · Soft start function

Two Independent Boost Converters

- Integrated power MOSFET
- · Current mode control
- Wide output range: up to 25.0V
- Adjustable power on/off delay time
- Soft start function

Negative Charge Pump

- · Voltage mode control
- · Adjustable power on/off delay time

GENERAL DESCRIPTION

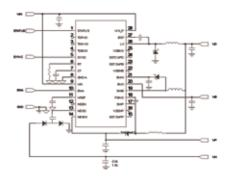
The OZ528 is a LCD panel bias power supply controller, suitable for GPS application. It generates four voltage rails for a TFT LCD panel. It includes a boost converter to provide the source voltage, buck converter to provide the logic voltage for the system, boost converter for positive gate voltage and a negative charge-pump driver to provide adjustable regulated output voltages to bias the TFT panel.

OZ528 has power-on sequencing. The buck converter is the first to start after the IC is enabled. Two boost converters and a negative charge-pump are enabled when their corresponding TIMER reaches approximately 2.0V.

APPLICATIONS

GPS

APPLICATION DIAGRAM



Patents pending.

OZ9961Six String LED Controller

FEATURES

- High frequency DC/DC power converter controller
- Drives 6 LED strings in parallel
- Integrated LED current balance control circuit
- Up to 2.35MHz switching frequency
- Analog or external PWM or internal LPWM dimming control
- Over-current and over-voltage protection
- Thermal protection
- · Open diode and open/short circuit protection
- · Soft start function

GENERAL DESCRIPTION

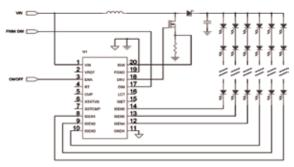
The OZ9961 is a LED controller that drives up to six (6) strings of LEDs in parallel configuration, with multiple LEDs per string connected in series. It provides six (6) LED current sense inputs in an "OR" configuration to improve backlight reliability. This allows the backlight to remain functional in the event that any string(s) is damaged during normal operation.

OZ9961 supports either analog, external Pulse Width Modulation (PWM) or internal Low frequency PWM (LPWM) dimming control.

APPLICATIONS

LCD Monitor

GPS



LED Controller + 2 - DC/DC

FEATURES

- Integrated LED controller and two
 (2) DC/DC converters
- User-defined operation frequency
- · Wide input voltage range
- · Thermal protection
- · User-defined shutdown delay time
- · LED fault status output

LED Controller

- User-defined boost topology or buck-boost topology
- Current mode control
- Drives up to 4 strings of LEDs in parallel
- · User-defined string selection
- Integrated LED current balance control circuit
- External PWM dimming control
- LED open string and short circuit protection

LED Controller (cont.)

- MOSFET over-current protection
- · Over load protection
- Output short circuit or open diode protection

Boost Converter

- Current mode control
- · Over-voltage protection
- MOSFET over-current protection
- · Over load protection
- · Soft start function

General Purpose Converter

- User-defined negative buck-boost or buck topology
- Voltage mode control
- Over-voltage and over load protection
- · Soft start function

GENERAL DESCRIPTION

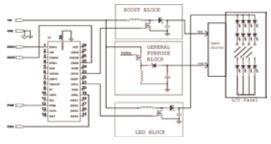
The OZ9965 is a wide input range, multi-output, power management controller for small panel LCD applications. It controls the DC/DC power conversion from a single input supply voltage to provide the power needed to drive an LED backlight module, source drivers and gate drivers used in a LCD application.

OZ9965 includes a high power LED driver controller, a boost converter, and one general purpose converter that can be configured into either a buck or negative buck-boost converter.

APPLICATIONS

- · Car TV
- GPS

APPLICATION DIAGRAM



U.S. Patent #7,847,783; and more patents pending.

Four String High Power Buck/Boost LED Driver

FEATURES

- High power DC/DC power converter controller
- Drives up to 4 strings in parallel
- Integrated LED current balance control circuit
- · User-defined string selection
- Operation frequency synchronization
- External PWM dimming control
- Time-shift PWM phase dimming control for low audible noise
- LED open string protection
- · Output short circuit and open diode protection
- LED short circuit protection
- MOSFET over-current protection
- Thermal protection
- · LED fault status output
- · Soft start function

GENERAL DESCRIPTION

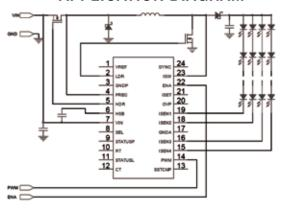
OZ9990 is a LED controller that drives up to four (4) strings connected in parallel configuration, with multiple LEDs per string connected in series. It provides four (4) LED current sense inputs in an "OR" configuration to improve backlight reliability. This allows the backlight to remain functioning in the event that any string(s) is damaged during normal operation.

OZ9990 supports external Pulse Width Modulation (PWM) dimming control, and provides an integrated circuit to balance the current flow through each LED string.

APPLICATIONS

- Car TV
- GPS

APPLICATION DIAGRAM



U.S. Patent #'s 7,498,793; 7,847,783; and more patents pending.

OZ9998A

Eight String High Power LED Controller

FEATURES

- High power DC/DC boost converter controller
- Drives up to 8 strings in parallel
- · Integrated LED current balance control circuit
- User-defined string selection
- External PWM dimming control
- Time-shift PWM phase dimming control for low audible noise
- · Multi-chip parallel operation for more than 8 LED strings
- MOSFET over-current protection
- · LED short circuit and open string protection
- Thermal protection
- · LED fault status output

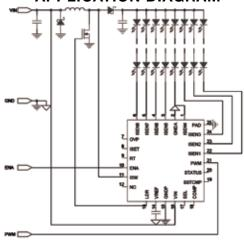
GENERAL DESCRIPTION

OZ9998A are high efficiency, DC/DC controllers that drive up to eight (8) strings of LEDs connected in parallel configuration, with multiple LEDs in each string connected in series. Each IC provides eight (8) LED current sense inputs in an "OR" configuration to improve backlight reliability. This allows the backlight to remain functional in the event that any string(s) is damaged during normal operation.

OZ9998A support external Pulse Width Modulation (PWM) dimming control. Plus, each provides an integrated circuit to balance the current flow through each LED string.

APPLICATIONS

- LCD Monitor
- LCD TV



OZ522 Charger + DC/DC PMU

FEATURES

Charger

- 550KHz switching mode charger for 1 – 4 cell Li-lon or Li-Polymer batteries
- Supports fast charge mode
- Wake-up charging function for discharged batteries
- Built-in charge termination function
- · Internal safety timer for charger
- 92% efficiency
- · Automatic battery recharge
- 1% constant voltage accuracy
- Charge status indication by LED
- · Battery absence detection

DC/DC Converters

- Two switch mode buck converters with under-voltage protection
- 2% voltage accuracy
- · Output protection:
 - Over-current for each DC/DC converter
 - Over-voltage lockout on adapter voltage
 - Under-voltage lockout on battery voltage
- Output voltage range of 1.0V to 5.5V
- Integrated soft start function, 4ms soft start function at start-up
- ON/OFF control pin

GENERAL DESCRIPTION

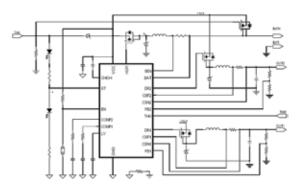
The OZ522 is a charger plus DC/DC Power Management Unit (PMU). It provides a complete charging algorithm to control 1 – 4 cell Lithium Ion (Li-Ion) batteries, used in Portable DVDs (PDVDs), and other portable electronic equipment.

It delivers a wake-up charging current for discharged batteries followed by a fast charging current to minimize the charging time, and keeps the battery regulation voltage within 1% accuracy. A battery temperature sensing scheme allows the battery to be charged within a user-defined temperature range. The switch mode charger allows use of low AC adapter voltage at high efficiency.

APPLICATIONS

APPLICATION DIAGRAM

PDVD



USB Protection IC and Battery Charger

FEATURES

- USB-powered switching charger
- · Dynamically allocates input power, first to the system and then to charging
- · Integrated power MOSFET transistors
- USB 2.0, 3.0, and USB battery charging specification compliant
- Up to 1.5A charging current when powered from USB charging downstream port
- Protection includes: input over-voltage (6V) and under-voltage (4V), charger over-voltage, and thermal trip point 150°C
- · Microcontroller controlled input current limits
- Stable with low ESR ceramic capacitors
- \bullet V_{BUS} from 4.0V to 5.5V in operation; V_{BUS} and V_{OUT} status indicators
- · Supports battery voltage from 0V up to 8.8V
- Final charging voltage (CV mode) settable in the range of 8.0V to 8.8V
- Adjustable frequency from 0.5MHz to 2MHz

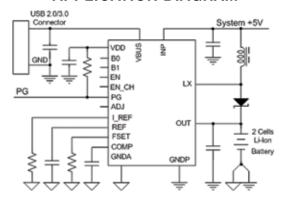
GENERAL DESCRIPTION

OZ8071 is a USB compliant power IC assuring 2-cell, Li-lon battery charging; and protection of both the battery and USB upstream power bus.

When OZ8071 is connected to a USB port and not enabled, it takes, at most, 300µA. Once enabled, by asserting the EN pin "high," it wakes up and limits the current taken from the USB port at the set limit. The guest system's controller performs the handshake with the host and sets the current limit by correspondingly asserting the digital command inputs B0 and B1.

APPLICATIONS

- · Camcorder, DSLR, DSC
- USB-powered Devices



Battery Charger/Boost Controller

FEATURES

- High accuracy, switched mode, 1 cell Li-lon charger with integrated MOSFETs
- 0.5% voltage mode accuracy; 3% current mode accuracy
- Maximum charge current of 2A; 1 MHz operating frequency
- Boost output voltage accuracy 5.15V ±2%
- Integrated power by adapter switch/5V LDO for V5V rail
- · Integrated power by adapter switch for VSYS rail
- Adapter current sensing with programmable adapter current limit
- · Dynamic current allocation
- Integrated 3.3V LDO with 1% output accuracy
- 3.3V DC/DC input voltage selector driving signals
- Protection includes: boost over-current and over-temperature
- · 12 hours safety timer
- Thermistor sensing input

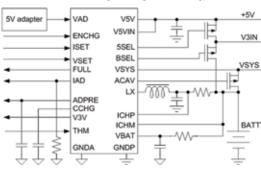
GENERAL DESCRIPTION

OZ8555 is a charger/boost controller specially developed for 1 cell Li-Ion-powered handheld devices such as a MID. It offers better performance at a lower cost by integrating a 5V boost converter and replacing the linear regulator with a switching mode charger. The charger has better efficiency and up to 2A charge current capability.

The boost converter is optimized to provide high efficiency over a wide load range, with a 20mA typical current consumption under no load condition.

APPLICATIONS

- 1 Cell Li-lon handheld devices
- MID
- Smart Phone



Battery Charger/Boost Controller

FEATURES

- High accuracy, switched mode, 1 cell Li-lon charger with integrated MOSFETs
- 0.5% voltage mode accuracy; 3% current mode accuracy
- Maximum charge current of 4A; 1 MHz operating frequency
- Boost with integrated MOSFETs operating from battery voltage >2.5V when adapter is not present
- Boost output voltage accuracy 5V ±2%
- Integrated 5V LDO for V5V rail
- Integrated power by adapter switch for VSYS rail
- · Soft start for V5V and VSYS to avoid inrush current from adapter
- VADP can sustain 20V
- · Adapter current sensing with programmable adapter current limit, accuracy 3%
- · Dynamic current allocation
- Integrated 3.3V LDO with 1% output accuracy
- 3.3V DC/DC input voltage selector driving signals
- Protection includes: over-voltage for charging, boost over-current, overand under-voltage for VADP, under-voltage threshold adjustable and overtemperature
- 12 hours safety timer
- Thermistor sensing input

GENERAL DESCRIPTION

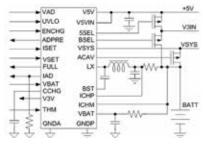
OZ8556 is a charger/boost controller specially developed for 1 cell Li-Ion-powered handheld devices such as a MID and tablet. It offers better performance at a lower cost by integrating a 5V boost converter and replacing the linear regulator with a switching mode charger. The charger has better efficiency and up to 4A charge current capability.

The boost converter is optimized to provide high efficiency over a wide load range, with a 20mA typical current consumption under no load condition.

APPLICATIONS

- 1 Cell Li-Ion handheld devices
- MID
- Tablet
- · Smart Phone

APPLICATION DIAGRAM



U.S. Patent #'s 6,844,710; 6,965,221; 7,098,642; 7,202,650; 7,598,718; 7,816,896; and more patents pending.

Battery Charge Controller with Selector

FEATURES

- Battery Charge Controller with NMOS system power selector
- NMOS synchronous Buck Converter topology
- Programmable wake-up current and voltage threshold
- High efficiency of (>95%)
- $\pm 0.5\%$ constant voltage, $\pm 5\%$ charging current, and $\pm 5\%$ input current limiting accuracies
- Outputs charging and adapter current information for monitoring
- Analog inputs to program charging current, charging voltage, and adapter current limit
- Dynamic AC adapter current allocation for maximum charging rate
- Protection includes: built-in adapter and battery under-voltage, short circuit, over-voltage, and over-current
- Built-in protection for operation at low charging current
- Automatic AC Adapter voltage detection
- · Easy interface with a microcontroller
- · Charges batteries of various chemistries, including Li-Ion with 2, 3, and 4 cells

GENERAL DESCRIPTION

OZ8618 is a high performance battery charge controller with adapter and charging current sensing, programmable wake-up, and the required logic and drivers to manage the NMOS system's power path. It can operate as a stand-alone charger or under the supervision of a host microcontroller. It provides complete battery charging control for single battery portable systems. Multiple battery configurations may also be implemented with OZ8618 using a discrete battery selector.

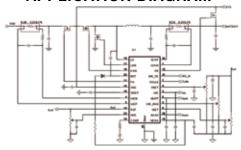
OZ8618 uses two high-side current sensors. When charging with the system ON, it dynamically allocates all remaining AC adapter current not used by the system to the charger, achieving the shortest possible charging time.

APPLICATIONS

Notebook/Netbook Computer

Ultra Mobile Computers

APPLICATION DIAGRAM



U.S. Patent #'s 6,498,461; 6,611,129; 6,861,823; 7,202,634; 8,350,532; 8,450,977; and more patents pending.

Single Battery Charger Controller

FEATURES

- · Highly integrated, high accuracy, single battery charge controller
- Synchronous buck converter topology with integrated power MOSFET
- System power selector with integrated power MOSFET
- Charging current up to 4A; high efficiency of >94%
- 0.5% constant voltage, ±2% charging current, and ±2% input current limiting accuracies
- Outputs adapter and battery charge/discharge current information for monitoring
- Analog inputs to program charging current, charging voltage and input current limit
- Programmable wake-up voltage threshold
- Protection includes: battery reverse connection, built-in adapter undervoltage (8.75V \leq V_{VAD}), built-in battery under-voltage/short circuit, over-voltage and over-current, built-in protection for operation at low charging current and over-temperature shutdown
- Dynamic AC adapter current allocation for maximum charging rate
- Automatic AC Adapter voltage detection
- · Charges batteries of various chemistries, including Li-Ion with 2, 3, and 4 cells

GENERAL DESCRIPTION

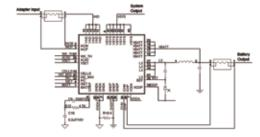
OZ8660 is a high performance battery charge controller with four power MOS-FETs, from power switching and selector, integrated into one package. It has input and charging current sensing, and programmable wake-up threshold with associated logic and drivers to manage the integrated system's power path. It can operate under the supervision of a host microcontroller, and provides complete battery charging control for single battery portable systems.

OZ8660 uses two high-side current sensors. When charging with the system ON, it dynamically allocates all remaining AC adapter current not used by the system to the charger, achieving the shortest possible charging time.

APPLICATIONS

- Notebook Computer
- Portable Flectronics

APPLICATION DIAGRAM



U.S. Patent #'s 6,498,461; 6,611,129; 6,861,823; 7,202,634; 8,350,532; 8,450,977; and more patents pending.

OZ8681SMBus Level 2 Battery Charger

FEATURES

- NMOS synchronous topology with fixed frequency and >95% efficiency
- ±0.5% battery voltage, ±3% charging current and ±3% adapter current accuracies
- Simplified SMBus control of battery voltage, charge current and adapter input current
- 11-bit DAC battery voltage setting (1.024V 19.200V)
- 6-bit DAC charge current setting (128mA 8.064A)
- 6-bit DAC adapter current setting (256mA 11.008A)
- Space-saving 16-pin QFN
- Automatic AC Adapter voltage detection
- Outputs valid adapter presence
- Outputs adapter current/battery discharge current
- Protection includes: built-in battery over-voltage, over-current, reverse connection, and embedded thermal shutdown
- · Charges batteries of various chemistries, including Li-lon with 1 to 4 cells

GENERAL DESCRIPTION

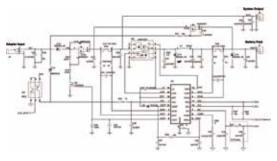
OZ8681 is a highly integrated, SMBus programmable, multi-chemistry battery charge controller with adapter current information available at the output. It is intended to be used as a smart battery charger (SBC) within a smart battery system (SBS). It uses a minimal SMBus command set to easily program the charging voltage and current, and adapter current limit. It provides complete battery charging control for single battery portable computer systems.

OZ8681 uses two high-side current sensors. When charging with the system ON, OZ8681 dynamically allocates all remaining AC adapter current not used by the system to the charger, achieving the shortest possible charging time.

APPLICATIONS

Notebook/Netbook Computer

 Ultra Mobile Computers



SMBus Level 2 Battery Charger with Hybrid Power Boost

FEATURES

- Hybrid Power Boost feature allows battery to provide power in parallel with the AC adapter
- NMOS synchronous topology with fixed frequency and >95% efficiency
- ±0.5% battery voltage, ±3% charging current, and ±3% adapter current accuracies
- Simplified SMBus control of battery voltage, charge current and adapter input current
- 11-bit DAC battery voltage setting (1.024V 19.200V); 6-bit DAC charge current setting (128mA – 8.064A); 6-bit DAC adapter current setting (256mA – 11.008A)
- Space-saving 16-pin QFN
- Automatic AC Adapter voltage detection; outputs valid adapter presence
- · Outputs adapter current/battery discharge current
- Protection includes: built-in battery over-voltage, over-current, reverse connection, and embedded thermal shutdown
- · Charges batteries of various chemistries, including Li-lon with 1 to 4 cells

GENERAL DESCRIPTION

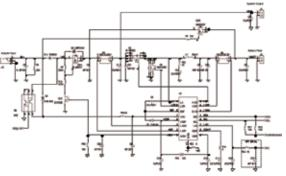
OZ8682 is a highly integrated, SMBus-programmable, multi-chemistry battery charge controller with a hybrid power boost feature. It is intended to be used as a smart battery charger (SBC) within a smart battery system (SBS), providing complete battery charging control for single battery portable computer systems.

OZ8682 uses two high-side current sensors. When charging with the system ON, OZ8682 dynamically allocates all remaining AC adapter current not used by the system to the charger, achieving the shortest possible charging time.

APPLICATIONS

APPLICATION DIAGRAM

- Notebook/Netbook Computer
- Ultra Mobile Computers



U.S. Patent #'s 6,498,461; 6,611,129; 6,861,823; 7,202,634; 7,719,236; and more patents pending.

SMBus Level 2 Battery Charger with Hybrid Power Boost

FEATURES

- · Highly integrated, high accuracy, single battery charge controller
- Synchronous buck converter topology and system power selector with integrated power MOSFET
- High efficiency of >95%; and Hybrid Power Boost feature allows battery to provide power in parallel with the AC adapter
- ±0.5% charge voltage, ±3% charging current, and ±3% adapter current accuracies
- Simplified SMBus control of battery voltage, charge current and adapter input current
- 11-bit DAC battery voltage, 7-bit DAC charge current, and 6-bit DAC adapter current settings
- Programmable switching frequencies, battery depletion threshold, maximum boost current, battery learning mode and AC adapter voltage detection
- Outputs valid adapter presence, and adapter current/battery current information; and no battery charge using airplane power
- Protection includes: built-in battery over-voltage, over-current and reverse connection; built-in adapter under-voltage, over-voltage and reverse connection: and embedded thermal shutdown

GENERAL DESCRIPTION

OZ8690 is a highly integrated, SMBus-programmable, multi-chemistry battery charge controller with the Hybrid Power Boost feature. It includes the logic and drivers required to manage the system's power path. It is intended to be used as a smart battery charger (SBC) within a smart battery system (SBS). It uses a minimal SMBus command set to easily program the charging voltage, charging current and adapter current limit.


OZ8690 uses two high-side current sensors. When charging with the system ON, it dynamically allocates all remaining AC adapter current not used by the system to the charger, achieving the shortest possible charging time.

APPLICATIONS

Notebook/Netbook Computer

Ultra Mobile Computers

APPLICATION DIAGRAM



U.S. Patent #'s 6,498,461; 6,611,129; 6,861,823; 7,202,634; 8,350,532; 8,450,977; and more patents pending.

Monitor + High Accuracy Coulomb Counter

FEATURES

- Efficient Smart Phone and Tablet battery monitor and high accuracy Coulomb Counter for 1-2 cell batteries
- · Monitors:
 - Battery voltage
 - Temperature
 - Current for coulomb counting, state-of-charge and battery gauge
- · Resides in either the Host or Battery Pack
- Supports I²C communication protocol
- OCV (Open Circuit Voltage) detection when chip is in start-up and sleep modes
- Low power consumption

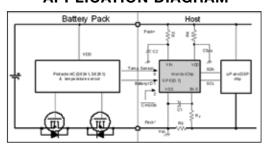
GENERAL DESCRIPTION

OZ8806 is a single cell battery monitor chip that can work in either the battery pack or host. It provides current-flow, voltage, and temperature measurement data to support battery capacity monitoring in cost-sensitive applications.

Current measurement and coulomb counting are accomplished by monitoring the voltage drop across an external sense resistor. Voltage measurement is accomplished through a separate voltage-sense input. GPIO (General Purpose Input Output) pins can be used to detect the battery temperature, among other purposes.

APPLICATIONS

- Tablet
- PDA/Smart Phone
- Cell Phone
- Digital Camera/ Camcorder
- Handheld Rechargeable Battery-powered Products



OZ8002 Dual Channel MOSFET Driver

FEATURES

- Dual channel driver
- · Operating voltage up to 35V
- Integrated bootstrap diode
- LDREN signal which can turn off low side MOSFET in light load, guaranteeing higher efficiency
- Internal pull down resistors, at PWM and LDREN pins, to disable channel not connected to controller

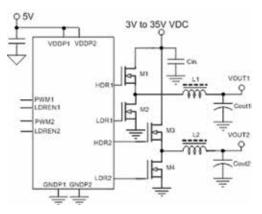
GENERAL DESCRIPTION

OZ8002 is a dual channel driver that can be connected to the synchronous buck controller that has no integrated driver. Integrated bootstrap diodes simplify the design and reduce the PCB area.

OZ8002 provides the LDREN signal. Together with the CRC controller (OZ8322, for example) in light load, LDREN low will turn off both the high and low side MOSFETs. This can lead to higher efficiency in light load.

APPLICATIONS

 Notebook and Tablet (where synchronous buck controller, without integrated driver)



OZ80133A Synchronous DC/DC Regulator

FEATURES

- 3A synchronous DC/DC controller with integrated MOSFETs
- Constant-Ripple-Current® (CRC) control allows designing for optimum inductor size
- High efficiency up to 94%; High light load efficiency of >85% at 10mA
- VREF accuracy of 1.5%
- Input voltage from 2.7V to 5.5V; Output voltage adjustable from 0.5V to 3.3V
- Output current up to 3A
- User-adjustable operating frequency
- Dynamic voltage change support; and Voltage feed-forward compensation
- Output Protection: latched over-voltage and under-voltage, Valley type overcurrent, and over-temperature
- Input Protection: under-voltage lockout on VDDA and VIN
- Power Good and ON/SKIP signals
- Soft start with OCT protection

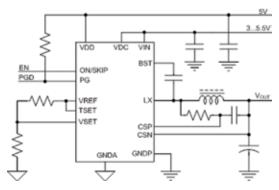
GENERAL DESCRIPTION

OZ8013 steps down the input voltage to low output voltages in the range of 0.5V to 3.3V. High efficiency, DC accuracy and excellent transient response make OZ8013 the perfect choice to supply low power CPU peripherals, chipset cores, and low power graphics processors.

OZ8013's voltage feed-forward compensation ensures high rejection of input voltage transients, typically occurring when the AC adapter is plugged in or removed.

APPLICATIONS

 Power Supplies for Notebook Peripherals and POL



3A Low Dropout Linear Regulator

FEATURES

- · Ultra low dropout (LDO) regulator
- 170mV dropout
- 1.5% Accuracy over Line/Load/Temperature
- Fast load Transient Response
- Internal soft start function
- Protection includes: Over-current (OCP), Output Under-voltage (UVP), Under-voltage Lockout (UVLO) for VDDA and VIN, and Over-temperature (OTP)

GENERAL DESCRIPTION

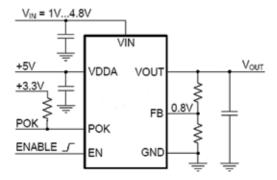
OZ8033 is a fast, high current, and ultra low dropout (LDO) regulator designed for DSP Core, front side bus VTT and other similar applications.

The device uses two power supplies: VIN and VDDA. VIN is the main supply providing the output current; VDDA is an auxiliary supply for all other internal circuitry. The voltages of both power supplies are internally monitored by the UVLO circuitry, which disables the chip when any of these voltages is lower than the safe operation threshold.

APPLICATIONS

Notebook Computer

- · Industrial Computer
- Automotive Infotainment
- FPGA
- DSP Core and I/O Voltage
- Front Side Bus VTT
- Motherboard



Ultra High Efficiency DC/DC

FEATURES

- DC/DC SMPS Controller with integrated drivers
- · CRC control allows designing for optimum inductor size
- High efficiency up to 94%; High light load efficiency of >85% at 100mA
- VREF accuracy of 1.5%
- Input voltage from 3V to 25V; Output voltage adjustable from 0.5V to 2.75V
- · Output current up to 30A
- User-adjustable operating frequency
- Enhanced dynamic voltage change support; and Voltage feed-forward compensation
- Output Protection: latched over-voltage and under-voltage, and Valley type over-current
- Input Protection: under-voltage lockout on VDDA and VIN
- Power Good and ON/SKIP signals
- · Soft start at start-up with OCT protection
- · Soft stop at shutdown

GENERAL DESCRIPTION

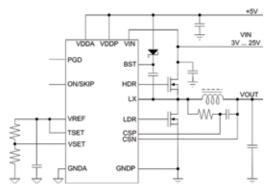
OZ8111 is a DC/DC controller providing power control for peripherals and chipsets. It steps down the high battery voltage to low output voltages in the range of 0.5V to 2.75V. High efficiency, DC accuracy and excellent transient response make OZ8111 the perfect choice to supply low voltage CPU peripherals, chipset cores, and graphics processors.

OZ8111's voltage feed-forward compensation ensures high rejection of input voltage transients, typically occurring when the AC adapter is plugged in or removed.

APPLICATIONS

Power Supplies for Notebook Peripherals

APPLICATION DIAGRAM



U.S. Patent #'s 6,844,710; 6,965,221; 7,098,642; 7,202,650; 7,466,113; 7,598,718; 7,816,896; and more patents pending.

OZ8116/8138

Single/Dual Ultra High Efficiency DC/DC

FEATURES

- OZ8116: Single DC/DC SMPS controller with integrated drivers
- OZ8138: Dual DC/DC SMPS controller with integrated drivers
- · CRC control allows designing for optimum inductor size
- High efficiency up to 94%; High light load efficiency >85% at 100mA
- VREF accuracy of 1.5%
- Input voltage from 3V to 25V; Output voltage adjustable from 0.5V to 2.75V
- Output current up to 15A
- Output protection: latched over-voltage and under-voltage, and over-current
- Input protection: under-voltage lockout on VDDA and VIN
- Soft start at start-up
- · Soft stop at shutdown

GENERAL DESCRIPTION

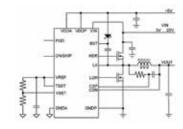
OZ8116/8138 are DC/DC Switched Mode Power Supply (SMPS) controllers specially developed to provide power control for next generation microprocessors, their peripherals and chipsets.

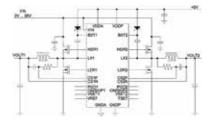
These ICs step down the high battery voltage to low output voltages in the range of 0.5V to 2.75V. High efficiency, DC accuracy and excellent transient response make OZ8116/8138 the perfect choice to supply low voltage CPU peripherals, chipset cores, and graphics processors.

APPLICATIONS

- Power Supplies for Notebook CPU, Microcontrollers and Peripherals
- Industrial Computer
- GPS

APPLICATION DIAGRAMS





DDR/DDR2/DDR3 Integrated Power Supply

FEATURES

- DC/DC SMPS Controller with integrated drivers for VDDQ
- Integrated Linear Regulator with 2A source and sink capability for VTT
- High efficiency, up to 94%; High light load efficiency of >85% at 100mA
- VDDQ accuracy of ±1%
- Input voltage from 3V to 30V
- Output voltage: Preset values at 2.5V or 1.8V, or adjustable from 0.5V to 2.75V
- Output current up to 15A
- Power Good and ON/SKIP signals
- Soft start and Soft stop
- · CRC control allows optimum inductor size
- Dynamic voltage change support; and Voltage feed-forward compensation
- Output Protection: latched over-voltage and under-voltage, and Valley type over-current
- Input Protection: under-voltage lockout on VDDA and VIN

GENERAL DESCRIPTION

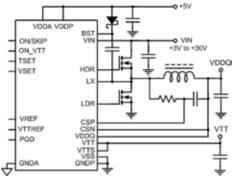
OZ812 is a DC/DC controller specially developed to design power supplies for DDR, DDR2 and DDR3 memories. It steps down the high battery voltage to low output voltages in the range of 0.5V to 2.75V and also provides the memory reference VTTREF and termination voltage VTT that accurately tracks VDDQ/2. It is compliant with the DDR, DDR2 and DDR3 specifications.

OZ812's voltage feed-forward compensation ensures high rejection of input voltage transients, typically occurring when the AC adapter is plugged in or removed.

APPLICATIONS

 Power Supplies for DDR, DDR2 and DDR3 Memory

APPLICATION DIAGRAM



U.S. Patent #'s 6,472,897; 6,720,800; 6,844,710; 6,965,221; 7,098,642; 7,202,650; 7,319,346; 7,391,191; 7,436,222; 7,466,113; 7,598,718; 7,816,896; and more patents pending.

OZ8125 2 Phase CPU DC/DC Compliant with Intel VR12.5

FEATURES

- 2 Phase CRC DC/DC controller for CPU core with integrated drivers
- 1 Phase option through I²C port
- Supports all required VR12.5 functions
- Integrated boost diode; and High efficiency up to 94%
- Platform one time programmable maximum load current, $V_{\text{\tiny POOT}}$ voltage
- Platform-adjustable maximum temperature, operating frequency and slew rate through high speed I²C port
- 0.5% output voltage accuracy; and 3.5V to 25V input voltage
- 8-bit VID code DAC up to 3.04V
- Output voltage slew rate controlled at start-up, shutdown, and during VID dynamic changes
- Protection includes: latched over-voltage, cycle-by-cycle over-current, and embedded thermal
- · Smart pulse skipping feature under light load condition
- User-adjustable load line slope

GENERAL DESCRIPTION

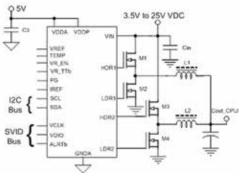
OZ8125 is a highly integrated DC/DC controller with integrated drivers. It is comprised of a dual phase controller for the CPU core rail. The output voltages can be programmed from 0.5V to 3.04V through a high speed serial bus, compliant with the VR12.5 specifications.

OZ8125 can also work as a single phase controller by disabling phase 2 through the I²C port. A single phase controller is more suitable for low power platform requirements.

APPLICATIONS

 Intel Mobile Segment Platform Core Power

APPLICATION DIAGRAM



2 Phase CPU DC/DC Compliant with Intel VR12.6+

FEATURES

- 2 Phase CRC DC/DC controller for CPU core with integrated drivers
- 1 Phase selection option by shorting BST2 to GND
- Supports all required VR12.6+ functions
- Integrated boost diode; and High efficiency up to 94%
- Platform one time programmable maximum load current, V_{poot} voltage
- Platform-adjustable maximum temperature, operating frequency and slew rate through high speed I²C port
- 0.5% output voltage accuracy; and 3.5V to 25V input voltage
- 8-bit VID code DAC up to 3.04V
- Output voltage slew rate controlled at start-up, shutdown, and during VID dynamic changes
- Protection includes: latched over-voltage, cycle-by-cycle over-current, and embedded thermal
- Smart pulse skipping feature under light load condition
- User-adjustable load line slope
- Pb-free plating; RoHS compliant

GENERAL DESCRIPTION

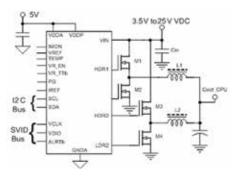
OZ8127 is a highly integrated DC/DC controller with integrated drivers. It is comprised of a dual phase controller for the CPU core rail. The output voltages can be programmed from 0.5V to 3.04V through a high speed serial bus, compliant with the VR12.6+ specifications.

By shorting the BST2 pin to GND, OZ8127 can also work as a single phase controller, which is more suitable for low power platform requirements.

APPLICATIONS

 Intel Mobile Segment Platform Core Power

APPLICATION DIAGRAM



Single Ultra High Efficiency DC/DC with 5V Regulator and Switch-Over

FEATURES

- Single DC/DC SMPS controller with integrated drivers, 5V/100mA and 3.3V/20mA LDOs
- · CRC controller allows designing for optimum inductor size
- Integrated boost diode
- High full load efficiency up to 94%; High light load efficiency of >85% at 100mA
- V_{OUT} accuracy of 1% or better; and Input voltage from 4.5V to 24V
- \bullet Output voltage adjustable from 1V to 5.5V, and preset function 3.3V and 5V
- Output current up to 15A; LDO bootstrap switch-over if V5SO > 4.7V; and Power Good open drain output
- · Soft start at start-up; Soft stop at shutdown
- Voltage feed-forward compensation; and User-adjustable operating frequency
- Enhanced dynamic voltage change support; and Non-audio skip mode
- Output Protection: latched over-voltage and under-voltage, and Valley type over-current
- Input Protection: under-voltage lockout on VDDA

GENERAL DESCRIPTION

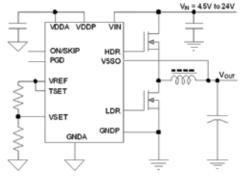
OZ8150 steps down the high battery voltage to low output voltages in the range of 1.0V to 5.5V. High efficiency, DC accuracy, and excellent transient response make OZ8150 suitable to supply low voltage CPU peripherals, chipset cores, and graphics processors.

OZ8150's voltage feed-forward compensation ensures high rejection of input voltage transients, typically occurring when the AC adapter is plugged in or removed.

APPLICATIONS

 Power Supplies for Notebook Peripherals and POL

APPLICATION DIAGRAM



Dual Ultra High Efficiency DC/DC with 5V Regulator and Switch-Over

FEATURES

- Dual DC/DC SMPS controller with integrated drivers, 5V/150mA and 3.3V/20mA LDOs
- Two CRC controllers; and Integrated boost diodes
- High full load efficiency up to 94%; High light load efficiency >85% at 100mA
- V_{OLIT} accuracy of 1% or better; and Input voltage from 5.5V to 24V
- Output voltage adjustable from 1V to 5.5V, and presets on both channels
- Output load current up to 15A; and LDO bootstrap switch-over if V5SO > 4.7V
- · Independent ON/SKIP signals; and Power Good open drain output
- Soft start at start-up; Soft stop at shutdown
- Voltage feed-forward compensation; and User-adjustable operating frequency
- Dynamic voltage change support; and Non-audio skip mode
- Output Protection: latched over- and under-voltage, and Valley type over-current
- Input Protection: under-voltage lockout on VDDA and VIN

GENERAL DESCRIPTION

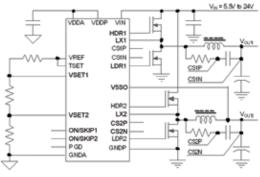
OZ8153 steps down the high battery voltage to low output voltages in the range of 1.0V to 5.5V. High efficiency, DC accuracy, and excellent transient response make OZ8153 suitable to supply the main system voltages (5V and 3.3V) to the CPU peripherals, chipset cores and graphics processors.

OZ8153's voltage feed-forward compensation ensures high rejection of input voltage transients, typically occurring when the AC adapter is plugged in or removed.

APPLICATIONS

 Power Supplies for Notebook CPUs and Peripherals

APPLICATION DIAGRAM



Dual Ultra High Efficiency DC/DC with 5V Regulator and Switch-Over

FEATURES

- Dual DC/DC SMPS controller with integrated drivers, and 5V/150mA LDOs
- Two CRC controllers; and Integrated boost diodes
- High full load efficiency up to 94%; High light load efficiency of >85% at 100mA
- V_{OUT} accuracy of 1% or better
- Input voltage from 5.5V to 24V
- Output voltage adjustable from 1V to 5.5V; and presets on both channels
- Output current up to 15A
- LDO bootstrap switch-over if V5SO > 4.7V
- · Independent ON/SKIP signals; and Power Good open drain outputs
- User-adjustable soft start slew at start-up; Soft stop at shutdown
- Voltage feed-forward compensation; and User-adjustable operating frequency
- · Dynamic voltage change support; and Non-audio skip mode
- Output Protection: latched over-voltage and under-voltage, and Valley type over-current
- · Input Protection: under-voltage lockout on VDDA and VIN

GENERAL DESCRIPTION

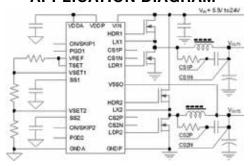
OZ8155 steps down the high battery voltage to low output voltages in the range of 1.0V to 5.5V. High efficiency, DC accuracy, and excellent transient response make OZ8155 suitable to supply low voltage CPU peripherals, chipset cores, and graphics processors.

At start-up, OZ8155's output voltage ramps up in a controlled manner with a user-adjustable slew rate. At shutdown, the output voltage is ramped down in a controlled manner with the same slew rate.

APPLICATIONS

 Power Supplies for Notebook CPUs and Peripherals

APPLICATION DIAGRAM



OZ8290 Precision DC/DC for Intel CPU

FEATURES

- · Single phase controller for Low Voltage (LV) and Ultra Low Voltage (ULV) CPUs
- High efficiency up to 94%; and Integrated gate drivers and boost diode
- High output voltage accuracy
- 3V to 30V input voltage; and 7-bit VID code and adjustable boot voltage
- Output voltage slew rate controlled at start-up, shutdown, and during VID changes
- Adjustable latched over-voltage and embedded thermal protection
- Cycle-by-cycle over-current protection
- Improved input voltage transient behavior through voltage feed-forward compensation
- CRC operation for improved efficiency over wide load, input and output voltage ranges and optimized inductor value
- Smart pulse skipping feature and audible noise suppression under light load conditions
- True differential output voltage remote sensing

GENERAL DESCRIPTION

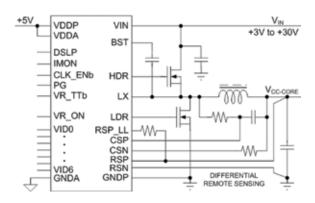
OZ8290 is a single phase, high efficiency, PWM buck DC/DC controller with integrated half-bridge drivers. The powerful embedded drivers allow single phase operation, minimizing solution parts count, cost and PCB area.

OZ8290 features patented CRC architecture with superior static and dynamic CORE voltage regulation. A precision reference, remote sensing and CRC architecture assure high output accuracy for all loads and input/output voltages.

APPLICATIONS

APPLICATION DIAGRAM

 LV and ULV Microprocessor Core Supply



OZ8291Precision DC/DC, IMVP6+ Compliant

FEATURES

- Single phase controller for Low Voltage (LV) and Ultra Low Voltage (ULV) CPUs
- High efficiency up to 94%; and Integrated gate drivers and boost diode
- High output voltage accuracy
- 3V to 30V input voltage; and 7-bit VID code and adjustable boot voltage
- Output voltage slew rate controlled at start-up, shutdown, and during VID changes
- Adjustable latched over-voltage and embedded thermal protection
- Cycle-by-cycle over-current protection
- Improved input voltage transient behavior through voltage feed-forward compensation
- CRC operation for improved efficiency over wide load, input and output voltage ranges and optimized inductor value
- Smart pulse skipping feature and audible noise suppression under light load conditions
- · True differential output voltage remote sensing

GENERAL DESCRIPTION

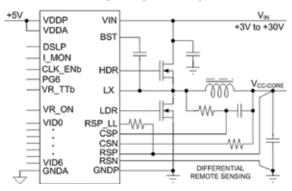
OZ8291 is a single phase, high efficiency, PWM buck DC/DC controller with integrated half-bridge drivers. It's compliant with the Intel IMVP6+ specification. The powerful embedded drivers allow single phase operation, minimizing solution parts count, cost and PCB area.

OZ8291 features patented CRC architecture which provides superior static and dynamic CORE voltage regulation. A precision reference, remote sensing and CRC architecture assure high output accuracy for all loads and input/output voltages.

APPLICATIONS

APPLICATION DIAGRAM

 LV and ULV Microprocessor Core Supply



Precision DC/DC, IMVP6+ and 6.5 Compliant

FEATURES

- Dual phase controller for Low Voltage (LV) and Ultra Low Voltage (ULV) Intel CPUs
- · High efficiency up to 94%; and Integrated gate drivers and boost switches
- High VCC-CORE accuracy (0.5% from 0.75V to 1.5V)
- 4.5V to 24V input voltage; and 7-bit VID code and user-adjustable boot voltage
- Output voltage slew rate controlled at start-up, shutdown, and during VID changes
- · Adjustable latched over-voltage and embedded thermal protection
- Cycle-by-cycle adjustable over-current protection
- Improved input voltage transient behavior through voltage feed-forward compensation
- CRC operation for improved efficiency over wide load, input and output voltage ranges
- Smart pulse skipping feature and audible noise suppression under light load conditions
- True differential output voltage remote sensing

GENERAL DESCRIPTION

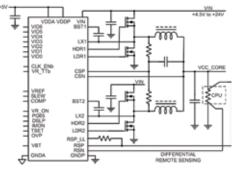
OZ8292 is a dual phase, high efficiency, PWM buck DC/DC controller with integrated half-bridge drivers. It's compliant with the Intel IMVP6 and IMVP6.5 specifications. The powerful embedded drivers allow dual phase operation, minimizing solution parts count, cost and PCB area.

OZ8292 features patented CRC architecture which provides superior static and dynamic CORE voltage regulation. A precision reference, remote sensing and CRC architecture assure high output accuracy for all loads and input/output voltages.

APPLICATIONS

 LV and ULV Microprocessor Core Supply

APPLICATION DIAGRAM



OZ8293 2 + 1 Phase DC/DC for Intel CPU

FEATURES

- Dual phase CRC DC/DC controller with integrated drivers for CPU core; and Single phase CRC DC/DC controller with integrated drivers for GFX
- · High efficiency up to 94%; and Integrated boost diodes
- Platform-adjustable operating frequency, V_{BOOT} voltage, maximum temperature, maximum load current, slew rate, SKIP/NAS mode through high speed I²C port
- Rail A phase configuration through I²C or power-on strap option on SCL
- 5V to 25V input voltage; 8-bit VID code DAC
- Output voltage slew rate controlled at start-up, shutdown, and during VID changes
- Protection includes: latched over-voltage, embedded thermal, and cycle-bycycle over-current
- Smart pulse skipping feature and non-audio skipping (NAS) under light load conditions
- User-adjustable load line slope for each rail

GENERAL DESCRIPTION

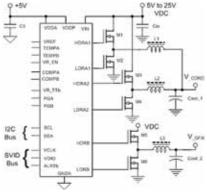
OZ8293 is a highly integrated DC/DC controller with integrated drivers for the core (dual phase) and GFX (single phase) rails. It supports all required IMVP7/VRI2 functions. Both output voltages can be programmed through a high speed serial bus.

OZ8293 features patented CRC architecture which provides superior static and dynamic CORE voltage regulation. A precision reference, remote sensing and CRC architecture assure high output accuracy for all loads and input/output voltages.

APPLICATIONS

 Notebook CPU Core and GFX Power Supplies

APPLICATION DIAGRAM



OZ8296 1 + 1 Phase DC/DC for Intel CPU

FEATURES

- Single phase CRC DC/DC controller with integrated drivers for CPU core and GFX
- High efficiency up to 94%; and Integrated boost diodes
- Platform-adjustable operating frequency, V_{BOOT} voltage, maximum temperature, slew rate, SKIP/NAS mode through high speed I²C port
- 0.8% output voltage accuracy
- 3V to 25V input voltage; 8-bit VID code DAC
- Output voltage slew rate controlled at start-up, shutdown, and during VID changes
- Protection includes: latched over-voltage, embedded thermal, and cycle-bycycle over-current
- Smart pulse skipping feature and non-audio skipping (NAS) under light load conditions
- User-adjustable load line slope for each rail

GENERAL DESCRIPTION

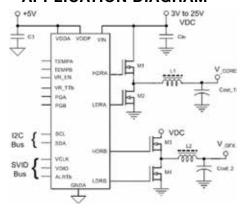
OZ8296 is a single phase, highly integrated DC/DC controller with integrated drivers the core (single phase) and GFX (single phase) rails. It supports all required IMVP7/VRI2 functions. The powerful embedded drivers allow single phase operation, minimizing solution parts count, cost and PCB area.

OZ8296 features patented CRC architecture which provides superior static and dynamic CORE voltage regulation. A precision reference, remote sensing and CRC architecture assure high output accuracy for all loads and input/output voltages.

APPLICATIONS

 Notebook CPU Core and GFX Power Supplies

APPLICATION DIAGRAM



OZ8321 2 + 1 Phase DC/DC for SVI2 AMD CPU

FEATURES

- Dual phase CRC DC/DC controller with integrated drivers dedicated for core power; and Single phase CRC DC/DC controller with integrated drivers for North Bridge (NB) power
- High efficiency up to 94%; and Integrated boost diodes
- Platform-adjustable operating frequency, maximum temperature, overcurrent protection, slew rate, initial load line slope, initial offset, NAS/SKIP mode through high speed I²C port
- Rail A phase 2 power-on strap option on BSTA2
- 0.8% output voltage accuracy
- 5V to 25V input voltage; and 8-bit VID code DAC
- Output voltage slew rate controlled at start-up, shutdown, and VID-on-thefly (VOTF)
- Protection includes: latched over/under-voltage, embedded thermal, and cycle-by-cycle over-current
- Smart pulse skipping feature and non-audio skipping (NAS) under light load conditions
- · Low bias differential output voltage remote sensing

GENERAL DESCRIPTION

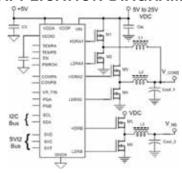
OZ8321 is a highly integrated DC/DC controller for the core (dual phase) and NB (single phase) rails. Output voltages for both are programmed through a high speed serial bus. It supports all required SVI2 functions.

OZ8321 features patented CRC architecture which provides superior static and dynamic CORE voltage regulation. A precision reference, remote sensing and CRC architecture assure high output accuracy for all loads and input/output voltages.

APPLICATIONS

 AMD Notebook CPU Core and NB Power Supplies

APPLICATION DIAGRAM



OZ83215 2 + 1 Phase DC/DC for SVI2 AMD GPU

FEATURES

- Dual phase CRC DC/DC controller with integrated drivers dedicated for GPU core power; and Single phase CRC DC/DC controller with integrated drivers for Memory power
- High efficiency up to 94%; and Integrated boost diodes
- Platform-adjustable operating frequency, maximum temperature, overcurrent protection, slew rate, initial load line slope, initial offset, NAS/SKIP mode through high speed I²C port
- Rail A phase 2 power-on strap option on BSTA2
- 0.8% output voltage accuracy
- 5V to 25V input voltage; and 8-bit VID code DAC
- Output voltage slew rate controlled at start-up, shutdown, and VID-on-thefly (VOTF)
- Protection includes: latched over/under-voltage, embedded thermal, and cycle-by-cycle over-current
- Smart pulse skipping feature and non-audio skipping (NAS) under light load conditions
- · Low bias differential output voltage remote sensing

GENERAL DESCRIPTION

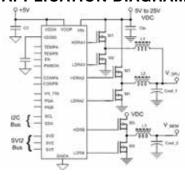
OZ83215 is a highly integrated DC/DC controller for the core (dual phase) and Memory (single phase) rails. Output voltages for both are programmed through a high speed serial bus. It supports all required SVI2 functions.

OZ83215 features patented CRC architecture which provides superior static and dynamic CORE voltage regulation. It also has the ability to send back digitally encoded voltage and current values for GPU core and Memory rails to the processor.

APPLICATIONS

 AMD Notebook GPU Core and Memory Power Supplies

APPLICATION DIAGRAM



OZ8322 2 + 2 Phase DC/DC for SVI2 AMD CPU

FEATURES

- Dual phase CRC DC/DC controller with integrated drivers for core power; and Dual phase CRC DC/DC controller with external drivers for North Bridge (NB) power
- High efficiency up to 94%; and Integrated boost diode for core rail
- Platform-adjustable operating frequency, maximum temperature, overcurrent protection, slew rate, initial load line slope, initial offset, NAS/SKIP mode through high speed I²C port
- 0.8% output voltage accuracy; and 5V to 25V input voltage
- 8-bit VID code DAC
- Output voltage slew rate controlled at start-up, shutdown, and VID-on-thefly (VOTF)
- Protection includes: latched over/under-voltage, embedded thermal, and cycle-by-cycle over-current
- Smart pulse skipping feature and non-audio skipping (NAS) under light load conditions
- · Low bias differential output voltage remote sensing

GENERAL DESCRIPTION

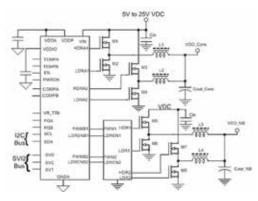
OZ8322 is a highly integrated DC/DC controller for the core and NB rails (companion chip to OZ8002). It supports all required SVI2 functions. Both output voltages are programmed through a high speed serial bus.

OZ8322 features patented CRC architecture which provides superior static and dynamic CORE voltage regulation. A precision reference, remote sensing and CRC architecture assure high output accuracy for all loads and input/output voltages.

APPLICATIONS

 AMD Notebook CPU Core and NB Power Supplies

APPLICATION DIAGRAM



OZ8380A

Dual Phase Ultra High Efficiency DC/DC for AMD SVI Mobile Processors

FEATURES

- Two independent Single Phase DC/DC controllers, with integrated drivers, for AMD CPU core power planes
- · AMD serial VID code compliant
- CRC control method allows designing for optimum inductor size
- Highly efficient power conversion; and light load conversion via smart pulse skipping mode
- Ultra fast transient recovery; and 1% output voltage accuracy
- · Supports more than 18A per channel
- User-adjustable switching frequency and OCP limit
- User-adjustable slew control of VDD_CORE at start-up and OTF VID code changes
- True differential output voltage remote sensing; and Open drain Power Good signal
- Voltage feed-forward compensation
- Protection includes: VIN & VDDA under-voltage lockout, latched over-voltage, and cycle-by-cycle over-current

GENERAL DESCRIPTION

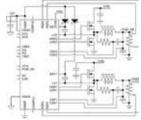
OZ8380A is a DC/DC controller specifically developed to support power supply designs accepting the AMD SVI (Serial Voltage Identification) codes. It incorporates the AMD 7-bit VID table for full range out-put conversion capability in 12.5mV increments. High efficiency under both light and heavy load conditions, DC accuracy, differential remote voltage sensing and excellent transient response make OZ8380A the solution of choice for low voltage CPU power supplies.

OZ8380A's voltage feed-forward compensation ensures high rejection of input voltage transients.

APPLICATIONS

 Power Supplies for AMD Notebook CPUs

APPLICATION DIAGRAM



U.S. Patent #'s 6,459,602; 6,472,897; 6,678,178; 6,720,800; 6,813,173; 6,844,710; 6,965,221; 7,002,817; 7,031,174; 7,098,642; 7,202,650; 7,242,598; 7,319,346; 7,436,222; 7,466,113; 7,471,533; 7,589,987; 7,598,718; 7,724,553; 7,816,896; and more patents pending.

Dual Phase Ultra High Efficiency DC/DC for AMD SVI Mobile Processors

FEATURES

- Dual Phase DC/DC controller for AMD
- · Integrated drivers and boost diode
- AMD SVI 7-bit VID code compliant
- CRC control method allows designing for optimum inductor size
- Highly efficient power conversion up to 94%
- Highly efficient light load conversion via smart pulse skipping mode
- Ultra fast transient recovery; and 1% output voltage accuracy
- · Supports up to 50A output current
- User-adjustable switching frequency and Dual OCP limit
- User-adjustable slew control of VDD_CORE at start-up and OTF VID code changes
- True differential output voltage remote sensing
- Open drain Power Good signal; VR_TTb signal; and Voltage feed-forward compensation
- Protection includes: VIN & VDDA under-voltage lockout, latched over-voltage, and cycle-by-cycle over-current

GENERAL DESCRIPTION

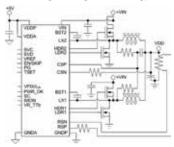
OZ8384 is a DC/DC controller specifically developed to support power supply designs for AMD SVI (Serial Voltage Identification) mobile microprocessors. It incorporates the AMD 7-bit VID table for full range output conversion capability in 12.5mV increments. High efficiency under both light and heavy load conditions, DC accuracy, remote voltage sensing and excellent transient response make OZ8384 the solution of choice for low voltage CPU conversion.

OZ8384's core topology is based on constant-ripple-current (CRC) technology.

APPLICATIONS

 Power Supplies for AMD Notebook CPUs

APPLICATION DIAGRAM



U.S. Patent #'s 6,459,602; 6,472,897; 6,678,178; 6,720,800; 6,813,173; 6,844,710; 6,965,221; 7,002,817; 7,031,174; 7,098,642; 7,202,650; 7,242,598; 7,319,346; 7,436,222; 7,466,113; 7,471,533; 7,589,987; 7,598,718; 7,724,553; 7,816,896; and more patents pending.

OZ8390E

Single Phase Ultra High Efficiency DC/DC for AMD SVI Mobile Processors

FEATURES

- Single Phase DC/DC controller with integrated drivers
- · AMD SVI 7-bit VID compliant
- · CRC control method allows designing for optimum inductor size
- Highly efficient power conversion (up to 94%)
- · Highly efficient light load conversion via smart pulse skipping mode
- · Ultra fast transient recovery; and 1% output voltage accuracy
- Supports up to 25A output current
- · User-adjustable switching frequency and dual OCP limit
- User-adjustable slew control of Northbridge at start-up and OTF VID code changes
- True differential output voltage remote sensing
- Open drain Power Good and VR_TTb signal; and Voltage feed-forward compensation
- Protection includes: VIN & VDDA under-voltage lockout, latched over-voltage, and cycle-by-cycle over-current

GENERAL DESCRIPTION

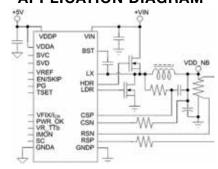
OZ8390E is a DC/DC controller specifically developed to support power supply designs for AMD SVI (Serial Voltage Identification) mobile microprocessors. It incorporates the AMD 7-bit VID table for full range output conversion capability in 12.5mV increments. High efficiency under both light and heavy load conditions, DC accuracy, remote voltage sensing and excellent transient response make OZ8390E the solution of choice for low voltage CPU power supplies.

OZ8390E's voltage feed-forward compensation ensures high rejection of input voltage transients.

APPLICATIONS

 Power Supplies for AMD Notebook CPUs

APPLICATION DIAGRAM



 $U.S.\ Patent\ \#'s\ 6,472,897;\ 6,720,800;\ 6,844,\ 710;\ 6,882,214;\ 6,965,221;\ 7,098,642;\ 7,202,650;\ 7,319,346;\ 7,436,222;\ 7,466,113;\ 7,598,718;\ 7,816,896;\ and\ more\ patents\ pending.$

Company Background

Founded in April 1995, O₂Micro[®] International Limited (NASDAQ: OIIM) designs, develops and markets innovative *power management* components for the Computer, Consumer, Industrial, Automotive and Communications markets.

O₂Micro maintains an extensive portfolio of intellectual property, and has numerous Trademark Applications and Copyright Registrations.

The company's extensive list of customers includes most of the world's leading electronics manufacturers.

For additional information, including sales office locations, please visit the O₂Micro web site at **www.o2micro.com**.



